# Cree® PLCC4 3 in 1 SMD LED CLV1L-FKB

#### **PRODUCT DESCRIPTION**

CREE 🔶

Cree PLCC full-color LEDs offer highintensity light output and a wide viewing angle in an industry-standard package. Designed to work in a wide array of environmental conditions, Cree PLCC full-color LEDs are suited for indoor video screen, decorative lighting and amusement applications.

#### FEATURES

- Size (mm):3.2 x 2.8
- Dominant Wavelength: Red (619 - 624nm) Green (520 - 535nm) Blue (460 - 475nm)
- Luminous Intensity (mcd) Red (450 - 1010) Green (900 - 1800) Blue (180 - 403)
- Moisture Sensitivity Level: 5a
- Lead-Free
- RoHS Compliant

# Q

#### **APPLICATIONS**

- Full-Color Video Screen
- Decorative lighting
- Amusement



# ABSOLUTE MAXIMUM RATINGS ( $T_A = 25^{\circ}C$ )

Items	Symbol	Ab	11-24		
Items	Symbol	R	G	В	Unit
Forward Current Note 1	I <sub>F</sub>	35 20 20			mA
Peak Forward Current Note 2	I <sub>FP</sub>	200	200 100 100		
Reverse Voltage	V <sub>R</sub>	5 5 5			V
Power Dissipation	P <sub>D</sub>	91 80 80		mW	
Operation Temperature	T <sub>opr</sub>	-40 ~ +100			°C
Storage Temperature	T <sub>stg</sub>	-40 ~ +100			°C
Junction Temperature	T,	110 110 110			°C
Junction/ambient 1 chip on	R <sub>thja</sub>	336 507 474			°C/W
Junction/solder point 1 chip on	R <sub>THJS</sub>	138	322	298	°C/W

#### Note: 1.Single-color light.

2.Pulse width  $\leq 0.1$  msec, duty  $\leq 1/10$ .

## **TYPICAL ELECTRICAL & OPTICAL CHARACTERISTICS (T<sub>A</sub> = 25^{\circ}C)**

Characteristics	Condition	Symbol		Unit		
			R	G	В	
Dominant Wavelength	$I_{F} = 20 \text{ mA (R)}$ $I_{F} = 15 \text{ mA (G)}$ $I_{F} = 15 \text{ mA (B)}$	$\lambda_{_{DOM}}$	619~624	520~535	460~475	nm
Spectral bandwidth at 50% $\mathrm{I}_{_{REL}}$ max	$I_{F} = 20 \text{ mA (R)}$ $I_{F} = 15 \text{ mA (G)}$ $I_{F} = 15 \text{ mA (B)}$	Δλ	24	38	28	nm
Forward Malta an	$I_{F} = 20 \text{ mA (R)}$	V <sub>F(avg)</sub>	2.0	3.1	3.1	V
Forward Voltage	$I_{F} = 15 \text{ mA (G)}$ $I_{F} = 15 \text{ mA (B)}$	$V_{F(max)}$	2.6	4.0	4.0	V
	$I_{F} = 20 \text{ mA (R)}$	I <sub>V(min)</sub>	450	900	180	mcd
Luminous Intensity	$I_{F} = 15 \text{ mA (G)}$ $I_{F} = 15 \text{ mA (B)}$	$\mathrm{I}_{\mathrm{V}(\mathrm{avg})}$	680	1250	235	mcd
Reverse Current (max)	$V_{R} = 5 V$	I <sub>R</sub>	10	10	10	μA



# INTENSITY BIN LIMIT (RED $I_F = 20 \text{ mA}$ , GREEN $I_F = 15 \text{ mA}$ , BLUE $I_F = 15 \text{ mA}$ )

Red		
Bin Code	Min.(mcd)	Max.(mcd)
J	450	560
km	505	635
К	560	710
np	635	805
М	710	900
qr	805	1010

Green		
Bin Code	Min.(mcd)	Max.(mcd)
N	900	1120
st	1010	1260
Р	1120	1400
VW	1260	1600
Q	1400	1800

Blue		
Bin Code	Min.(mcd)	Max.(mcd)
E	180	224
bc	202	252
F	224	280
de	252	318
G	280	355
fg	318	403

Tolerance of measurement of luminous intensity is  $\pm 10\%$ .

# COLOR BIN LIMIT (RED $I_F = 20$ mA, GREEN $I_F = 15$ mA, BLUE $I_F = 15$ mA)

Red		
Bin Code	Min.(nm)	Max.(nm)
RB	619	624

Bin Code	Min.(nm)	Max.(nm)
G7	520	525
G23	522.5	527.5
G8	525	530
G45	527.5	532.5
G9	530	535

Blue		
Bin Code	Min.(nm)	Max.(nm)
B3	460	465
B23	462.5	467.5
B4	465	470
B45	467.5	472.5
B5	470	475

Tolerance of measurement of dominant wavelength is  $\pm 1$  nm.

#### **ORDER CODE TABLE\***

		Luminous Inte	Dominant Wavelength (nm)				Pack-	
Kit Number Co	Color	Min.	Max.	Color Bin	Min. (nm)	Color Bin	Max. (nm)	age
	Red	450	1010	RB	619	RB	624	Reel
CLV1L-FKB-CJqrNQEfgBB79353	Green	900	1800	G7	520	G9	535	Reel
	Blue	180	403	B3	460	B5	475	Reel
	Red	Any 1 intensity bin from J(450)-qr(1010)		RB	619	RB	624	Reel
CLV1L-FKB-CJ1N1E1BB7B3B3	Green	Any 1 intensity bin from N(900)-Q(1800)		Any 1 ł	nue bin fror	m G7(520)-G	9(535)	Reel
	Blue	Any 1 intensity bin from E(180)-fg(403)		Any 1 l	hue bin froi	m B3(460)-B5	5(475)	Reel

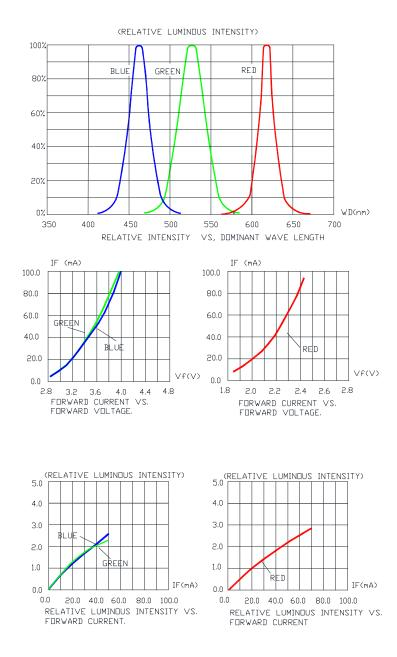
Notes:

- The above kit numbers represent the order codes which include multiple intensity-bin and color-bin codes. Only one intensity-bin code and one color-bin code will be shipped on each reel. Single intensity-bin code and single color-bin code will be orderable in certain quantities. For example, any 1 intensity bin from N P means only 1 intensity bin (N or st or P or vw or Q) will be shipped by Cree. For example, any 1 color bin from G7 G9 means only 1 color bin (G7 or G23 or G8 or G45 or G9) will be shipped by Cree.
- 2. Please refer to the "Cree LED Lamp Reliability Test Standards" document #1 for reliability test conditions.
- 3. Please refer to the "Cree LED Lamp Soldering & Handling" document<sup>#2</sup> for information about how to use this LED product safely.

#1: Refer to http://www.cree.com/led-components/media/documents/LED\_Lamp\_Reliability\_Test\_Standard.pdf #2: Refer to http://www.cree.com/led-components/media/documents/sh-HB.pdf



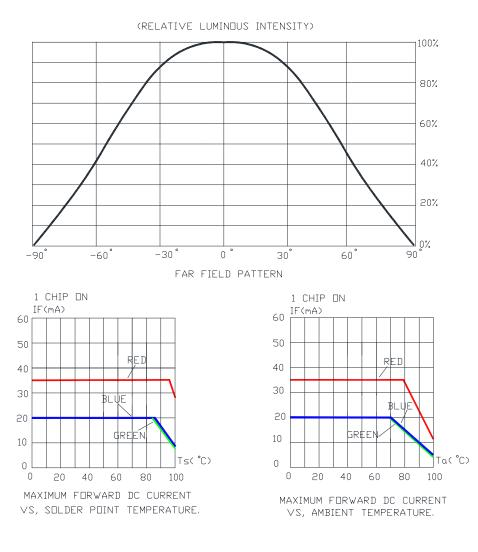
#### GRAPHS



The above data are collected from statistical figures that do not necessarily correspond to the actual parameters of each single LED. Hence, these data will be changed without further notice.



#### GRAPHS

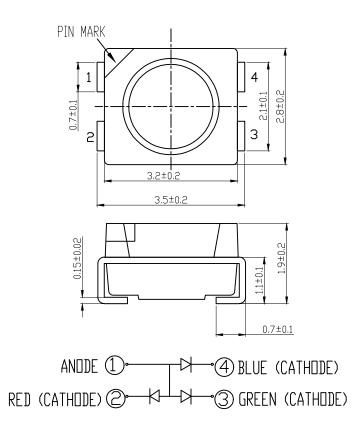


The above data are collected from statistical figures that do not necessarily correspond to the actual parameters of each single LED. Hence, these data will be changed without further notice.



#### **MECHANICAL DIMENSIONS**

All dimensions are in mm.



#### NOTES

#### **RoHS** Compliance

The levels of environmentally sensitive, persistent biologically toxic (PBT), persistent organic pollutants (POP), or otherwise restricted materials in this product are below the maximum concentration values (also referred to as the threshold limits) permitted for such substances, or are used in an exempted application, in accordance with EU Directive 2002/95/ EC on the restriction of the use of certain hazardous substances in electrical and electronic equipment (RoHS), as amended through April 21, 2006.

#### Vision Advisory Claim

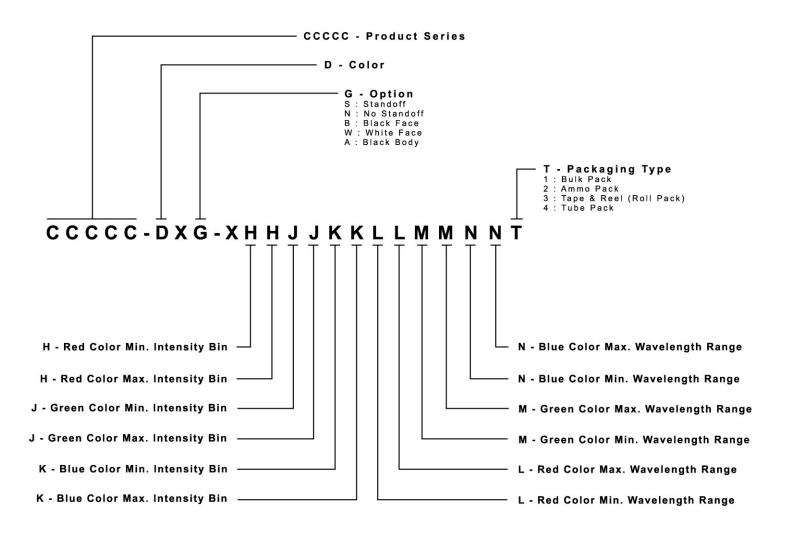
Users should be cautioned not to stare at the light of this LED product. The bright light can damage the eye.



#### **KIT NUMBER SYSTEM**

Cree LED lamps are tested and sorted into performance bins. A bin is specified by ranges of color, forward voltage, and brightness. Sorted LEDs are packaged for shipping in various convenient options. Please refer to the "Cree LED Lamp Packaging Standard" document for more information about shipping and packaging options.

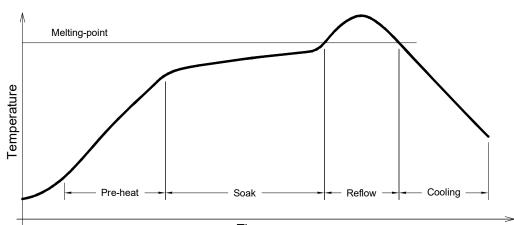
Cree LEDs are sold by order codes in combinations of bins called kits. Order codes are configured in the following manner:





#### **REFLOW SOLDERING**

- The CLV1L-FKB is rated as a MSL 5a product.
- The recommended floor life out of bag is 24hrs.
- The temperature profile is as below.



Use only with CLV1L-FKB

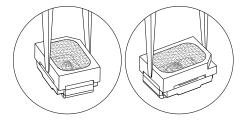
Time

Solder
Average ramp-up rate = $4^{\circ}C/s$ max
Preheat temperature = 150°C ~200°C
Preheat time = 120s max
Ramp-down rate = 6°C/s max
Peak temperature = 250°C max
Time within 5°C of actual Peak Temperature = 10s max
Duration above 217°C is 60s max

Refer to "http://www.cree.com/led-components/media/documents/sh-HB.pdf" for soldering & handling details.

## NOTES

- The packaging sizes of these SMD products are very small and the resin is still soft after solidification. Users are required to handle with care. Never touch the resin surface of SMD products.
- To avoid damaging the product's surface and interior device, it is recommended to choose a special nozzle to pick up the SMD products during the process of SMT production. If handling is necessary, take special care when picking up these products. The following method is necessary:





#### PACKAGING

- The CLV1L-FKB is rated as a MSL 5a product.
- The boxes are not water resistant and they must be kept away from water and moisture.
- The LEDs are packed in cardboard boxes after packaging in normal or anti-electrostatic bags.
- Cardboard boxes will be used to protect the LEDs from mechanical shocks during transportation.
- The reel pack is applied in SMD LED.
- Max 2000 pcs per reel.

