

Cree® PLCC4 3 in 1 RGB SMD LED CLMVC-FKA



PRODUCT DESCRIPTION

The CLMVC-FKA full-color RGB LED offers a high-intensity light output and a wide viewing angle. The compact 2mm x 2mm package allows for a very high resolution screen and is designed to work in a wide array of environmental conditions. Cree PLCC full-color RGB LEDs are suited for indoor video screen, decorative lighting and amusement applications.

FEATURES

- Size (mm):2.0x 2.0
- Dominant Wavelength: Red (619 - 624nm) Green (520 - 535nm) Blue (460 - 475nm)
- Luminous Intensity (mcd)
 Red (56 112)@ 5mA
 Green (140 355)@ 5mA
 Blue (28 71)@ 5mA
- Lead-Free
- RoHS Compliant
- Matte Surface

APPLICATIONS

- Full-Color Video Screen
- Decorative lighting
- Amusement



ABSOLUTE MAXIMUM RATINGS $(T_A = 25^{\circ}C)$

Thomas	Symbol	Ab	IIia		
Items	Symbol	R	G	В	Unit
Forward Current Note 1	$I_{_{\rm F}}$	25	13	13	mA
Peak Forward Current Note 2	$I_{_{FP}}$	70	50	50	mA
Reverse Voltage	V_R	5	5	5	V
Power Dissipation	$P_{_{D}}$	60	49	49	mW
Operation Temperature	T_{opr}	-40 ~ +100			°C
Storage Temperature	T_{stg}	-40 ~ +100			°C
Junction Temperature	T,	110	110	110	°C
Junction/ambient 1 chip on	R _{THJA}	350	490	430	°C/W
Junction/solder point 1 chip on	R_{THJS}	240	480	380	°C/W

Note: 1. Single-color light.

2. Pulse width ≤ 0.1 msec, duty $\leq 1/10$.

TYPICAL ELECTRICAL & OPTICAL CHARACTERISTICS $(T_A = 25^{\circ}C)$

a.	Condition	Symbol					
Characteristics			R	G	В	Unit	
Dominant Wavelength	I _F = 5mA	λ_{DOM}	619~624	520~535	460~475	nm	
Spectral bandwidth at 50% $I_{\text{\tiny REL}}$ max	$I_F = 5mA$	Δλ	24	38	28	nm	
Forward Voltage	I _F = 5mA	$V_{F(avg)}$	1.9	2.9	3.0	V	
		$V_{F(max)}$	2.4	3.7	3.7	V	
Luminous Intensity	I _F = 5mA	$I_{V(min)}$	56	140	28	mcd	
		$I_{V(avg)}$	80	225	43	mcd	
Luminous Intensity(Reference)	$I_F = 20/10/10 \text{ mA}$	$I_{V(avg)}$	310	340	69	mcd	
Reverse Current (max)	$V_R = 5 V$	I_R	10	10	10	μA	



INTENSITY BIN LIMIT ($I_F = 5 \text{ mA}$)

Red

Bin Code	Min.(mcd)	Max.(mcd)
L	56	71
3c3b	64	81
А	71	90
3a4	81	101
В	90	112

Green

Bin Code	Min.(mcd)	Max.(mcd)
D	140	180
9a	160	202
E	180	224
bc	202	252
F	224	280
de	252	318
G	280	355

Blue

Bin Code	Min.(mcd)	Max.(mcd)
L7	28	36
3j3h	32	41
L8	36	45
3g3f	41	51
L9	45	56
3e3d	51	64
L	56	71

Tolerance of measurement of luminous intensity is $\pm 10\%$.

COLOR BIN LIMIT $(I_F = 5 \text{ mA})$

Red

Bin Code	Min.(nm)	Max.(nm)
RB	619	624

Green

Bin Code	Min.(nm)	Max.(nm)
G7	520	525
G23	522.5	527.5
G8	525	530
G45	527.5	532.5
G9	530	535

Blue

Bin Code	Min.(nm)	Max.(nm)
В3	460	465
B23	462.5	467.5
B4	465	470
B45	467.5	472.5
B5	470	475

Tolerance of measurement of dominant wavelength is ± 1 nm.



ORDER CODE TABLE*

Kit Number	Color	Luminous Intensity (mcd)		Dominant Wavelength (nm)				
		Min.	Max.	Color Bin	Min. (nm)	Color Bin	Max. (nm)	Package
	Red	56	112	RB	619	RB	624	Reel
CLMVC-FKA-CLBDGL7LBB79353	Green	140	355	G7	520	G9	535	Reel
	Blue	28	71	В3	460	B5	475	Reel
	Red	Any 1 Intensity bin from L(56) - B(112)		RB	619	RB	624	Reel
CLMVC-FKA-CL1D1L71BB7C3C3	Green	Any 1 Intensity bin from D(140) - G(355)		Any 1 hue bin from G7(520) - G9(535)				Reel
	Blue Any 1 Intensity bin from L7(2	from L7(28) - L(71)	Any 1 hue bin from B3(460) - B5(475)				Reel	
CLMVC-FKA-CA1E1L81BB7C3C3	Red	Any 1 Intensity bin	from A(71) - B(112)	RB	619	RB	624	Reel
	Green	Any 1 Intensity bin from E(180) - G(355)		Any 1 hue bin from G7(520) - G9(535)				Reel
	Blue	Any 1 Intensity bin from L8(36) - L(71)		Any 1 h	ue bin from	B3(460) -	B5(475)	Reel

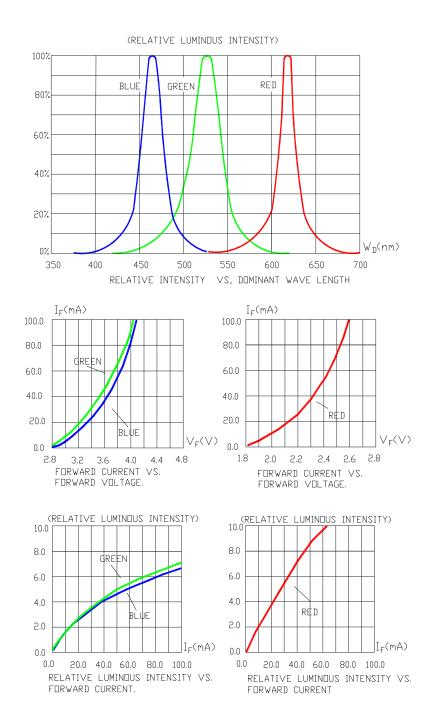
Notes:

- 1. The above kit numbers represent the order codes which include multiple intensity-bin and color-bin codes. Only one intensity-bin code and one color-bin code will be shipped on each reel. Single intensity-bin code and single color-bin code will be orderable in certain quantities.
- 2. For example, any 1 intensity-bin from L B means only 1 intensity-bin (L or 3c3b or A or 3a4 or B) will be shipped by Cree.
- 3. For example, any 1 color-bin from G7 G9 means only 1 color-bin (G7 or G23 or G8 or G45 or G9) will be shipped by Cree.
- 4. Please refer to the "Cree LED Lamp Reliability Test Standards" document #1 for reliability test conditions.
- 5. Please refer to the "Cree LED Lamp Soldering & Handling" document *2 for information about how to use this LED product safely.

- #1: Refer to http://www.cree.com/led-components/media/documents/LED_Lamp_Reliability_Test_Standard.pdf
- #2: Refer to http://www.cree.com/led-components/media/documents/sh-HB.pdf



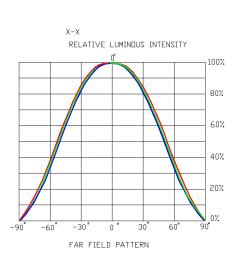
GRAPHS

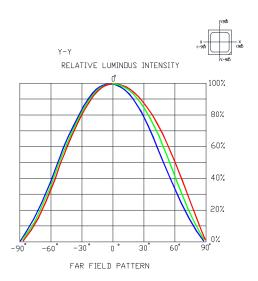


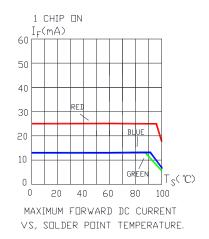
The above data are collected from statistical figures that do not necessarily correspond to the actual parameters of each single LED. Hence, these data will be changed without further notice.

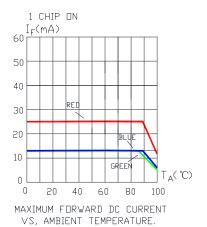


GRAPHS







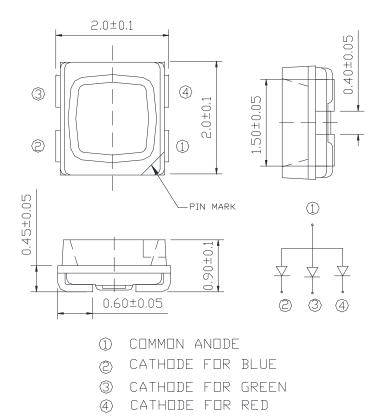


The above data are collected from statistical figures that do not necessarily correspond to the actual parameters of each single LED. Hence, these data will be changed without further notice.



MECHANICAL DIMENSIONS

All dimensions are in mm.



NOTES

RoHS Compliance

The levels of environmentally sensitive, persistent biologically toxic (PBT), persistent organic pollutants (POP), or otherwise restricted materials in this product are below the maximum concentration values (also referred to as the threshold limits) permitted for such substances, or are used in an exempted application, in accordance with EU Directive 2002/95/EC on the restriction of the use of certain hazardous substances in electrical and electronic equipment (RoHS), as amended through April 21, 2006.

Vision Advisory Claim

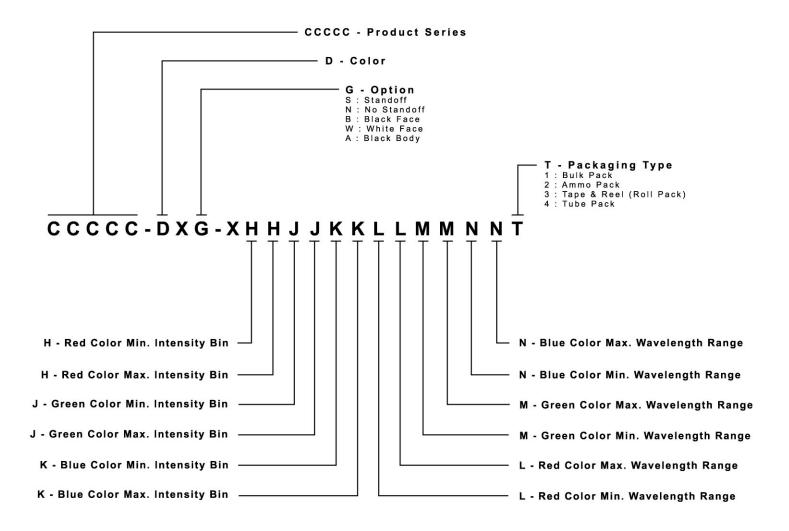
Users should be cautioned not to stare at the light of this LED product. The bright light can damage the eye.



KIT NUMBER SYSTEM

Cree LED lamps are tested and sorted into performance bins. A bin is specified by ranges of color, forward voltage, and brightness. Sorted LEDs are packaged for shipping in various convenient options. Please refer to the "Cree LED Lamp Packaging Standard" document for more information about shipping and packaging options.

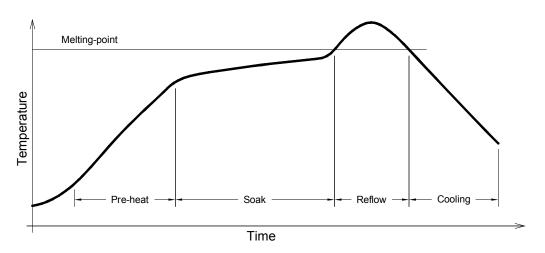
Cree LEDs are sold by order codes in combinations of bins called kits. Order codes are configured in the following manner:





REFLOW SOLDERING

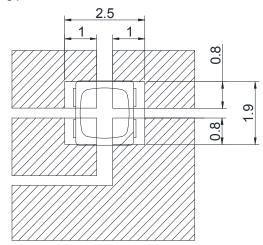
- The CLMVC-FKA is rated as a MSL 5a product.
- After opening the sealed bag, the SMD LED must be stored under the condition<30°C and<60%RH. Under these conditions, the SMD LEDs must be used (subject to reflow) within 24 hours after bag opening, and baking 24-hour/80°C is required when exceeding 24 hours.
- Note that baking must only be done once.
- The temperature profile is as below.



Use only with CLMVC-FKA

Average ramp-up rate = 4°C/s max Preheat temperature = 150°C ~200°C Preheat time = 120s max Ramp-down rate = 6°C/s max Peak temperature = 235°C max Time within 5°C of actual Peak Temperature = 10s max Duration above 217°C is 45s max

Soldering pad:

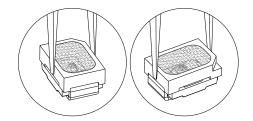


Refer to "http://www.cree.com/led-components/media/documents/sh-HB.pdf" for soldering & handling details.



NOTES

- The packaging sizes of these SMD products are very small and the resin is still soft after solidification. Users are required to handle with care. Never touch the resin surface of SMD products.
- To avoid damaging the product's surface and interior device, it is recommended to choose a special nozzle to pick up the SMD products during the process of SMT production. If handling is necessary, take special care when picking up these products. The following method is necessary:





PACKAGING

- The boxes are not water resistant and they must be kept away from water and moisture.
- The LEDs are packed in cardboard boxes after packaging in normal or anti-electrostatic bags.
- Cardboard boxes will be used to protect the LEDs from mechanical shocks during transportation.
- The reel pack is applied in SMD LED.
- Max 12800 pcs per reel.

