Cree® PLCC4 1 in 1 SMD LED CLM2D-RPC/APC (30-degree minimum)



CLD-CT1409.003

PRODUCT DESCRIPTION

CREE 🔶

SMD LEDs is packaged in the industry standard package. These LEDs have high reliability performance and are designed to work under a wide range of environmental conditions. This high reliability feature makes them ideally suited to be used under Architectural lighting application conditions

These LEDs are suited for channel letter,or Architectural lighting applications. Cree has been certified in accordance with ISO/ TS16949.

FEATURES

- Size (mm):3.2 x 2.8
- Color and Typical Dominant Wavelength: Red (619 - 624nm) Amber(584 - 596nm)
- Luminous Intensity (mcd) CLM2D-RPC:(1800 - 5600) CLM2D-APC:(1800 - 5600)
- Viewing angle: CLM2D-RPC 30-degree minimum CLM2D-APC 30-degree minimum
- Moisture Sensitivity Level: 5a
- Lead-Free
- RoHS Compliant
- Untinted Diffused Lens

APPLICATIONS

- Channel Letter
- Architectural Lighting



ABSOLUTE MAXIMUM RATINGS ($T_A = 25^{\circ}C$)

Items	Symbol	Absolute Max	kimum Rating	Unit		
		Red	Amber			
Forward Current	I _F	70		mA		
Peak Forward Current Note	I _{FP}	20	00	mA		
Reverse Voltage	V _R	5		V		
Power Dissipation	P _D	182		mW		
Operation Temperature	T _{opr}	-40 ~	+100	°C		
Storage Temperature	T_{stg}	-40 ~ +100		°C		
Junction Temperature	Τ,	110		110		°C
Junction/Ambient	R _{THJA}	250		250		°C/W
Junction/Solder Point	R _{thus}	100		100 °C/W		°C/W
Electrostatic Discharge Classification(MIL-STD-883E)	ESD	Class 2		Class 2		

Note: Pulse width ≤ 0.1 msec, duty $\leq 1/10$.

TYPICAL ELECTRICAL & OPTICAL CHARACTERISTICS (T_A = 25^{\circ}C)

Characteristics	Color	Symbol	Condition	Unit	Minimum	Typical	Maximum
Farmend Malta as	Red	V _F	I _F = 20 mA	V		2.0	2.6
Forward Voltage	Amber	V _F	$I_F = 20 \text{ mA}$	V		2.1	2.6
Reverse Current	Red/Amber	I _R	$V_{R} = 5 V$	μΑ			10
Dominant Wavelength	Red	λ_{D}	$I_{F} = 20 \text{ mA}$	nm	619	621	624
	Amber	λ_{D}	$I_F = 20 \text{ mA}$	nm	584	590	596
Louis to a construction of the	Red	Iv	$I_F = 20 \text{ mA}$	mcd	1800	3500	
Luminous Intensity	Amber	Iv	I _F = 20 mA	mcd	1800	3500	
50% Power Angle	Red/Amber	201/2	$I_{F} = 20 \text{ mA}$	deg	30		

INTENSITY BIN LIMIT (I_F = 20 mA)

Red		
Bin Code	Min. (mcd)	Max. (mcd)
Ха	1800	2240
Xb	2240	2800
Ya	2800	3550
Yb	3550	4500
ZO	4500	5600

Amber		
Bin Code	Min. (mcd)	Max. (mcd)
Ха	1800	2240
Xb	2240	2800
Ya	2800	3550
Yb	3550	4500
Z0	4500	5600

Tolerance of measurement of luminous intensity is $\pm 10\%$.

COLOR BIN LIMIT ($I_F = 20 \text{ mA}$)

Red		
Bin Code	Min. (nm)	Max. (nm)
RB	619	624

Amber		
Bin Code	Min. (nm)	Max. (nm)
A2	584	587
A3	587	590
A4	590	593
A5	593	596

Tolerance of measurement of dominant wavelength is ± 1 nm.

ORDER CODE TABLE*

Color	Kit Number	Luminous Int	Luminous Intensity (mcd)		Dominant	Wavelength		Package
Color		Min.	Max.	Color Bin	Min.(nm)	Color Bin	Max.(nm)	Раскаде
Red	CLM2D-RPC-CXaZ0BB3	1800	5600	RB	619	RB	624	Reel
Red	CLM2D-RPC-CXbZ0BB3	2240	5600	RB	619	RB	624	Reel

Calar		Luminous Int	Luminous Intensity (mcd)		ncd) Dominant Wavelength			Dominant Wavelength			Deskeres
Color	Kit Number	Min.	Max.	Color Bin	Min.(nm)	Color Bin	Max.(nm)	Package			
Amber	CLM2D-APC-CXaZ0253	1800	5600	A2	584	A5	596	Reel			
Amber	CLM2D-APC-CXbZ0253	2240	5600	A2	584	A5	596	Reel			
Amber	CLM2D-APC-CXbZ0343	2240	5600	A3	587	A4	593	Reel			

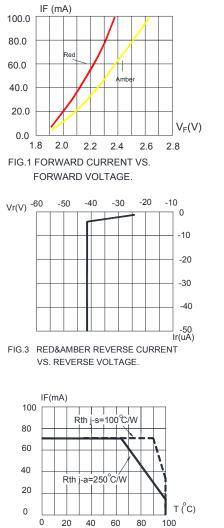
Notes:

- 1. The above kit numbers represent order codes that include multiple intensity-bin and color-bin codes. Only one intensity-bin code and one color-bin code will be shipped on each bulk. Single intensity-bin code and single color-bin codes will not be orderable.
- 2. Please refer to the "Cree LED Lamp Reliability Test Standards" document ^{#1} for reliability test conditions.
- 3. Please refer to the "Cree LED Lamp Soldering & Handling" document ^{#2} for information about how to use this LED product safely.

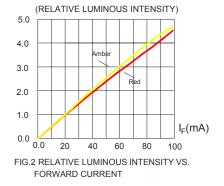
#1: Refer to http://www.cree.com/led-components/media/documents/LED_Lamp_Reliability_Test_Standard.pdf #2: Refer to http://www.cree.com/led-components/media/documents/sh-HB.pdf



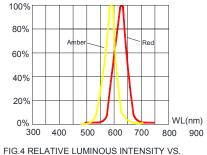
GRAPHS



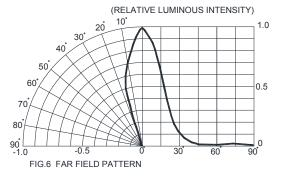




(RELATIVE LUMINOUS INTENSITY)



WAVELENGTH.

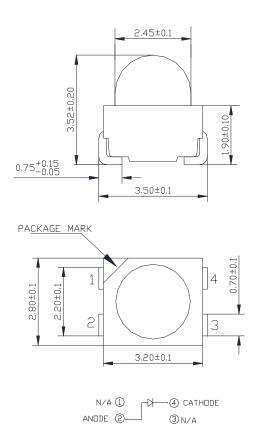


The above data are collected from statistical figures that do not necessarily correspond to the actual parameters of each single LED. Hence, these data will be changed without further notice.



MECHANICAL DIMENSIONS

All dimensions are in mm.



NOTES

RoHS Compliance

The levels of environmentally sensitive, persistent biologically toxic (PBT), persistent organic pollutants (POP), or otherwise restricted materials in this product are below the maximum concentration values (also referred to as the threshold limits) permitted for such substances, or are used in an exempted application, in accordance with EU Directive 2002/95/ EC on the restriction of the use of certain hazardous substances in electrical and electronic equipment (RoHS), as amended through April 21, 2006.

Vision Advisory Claim

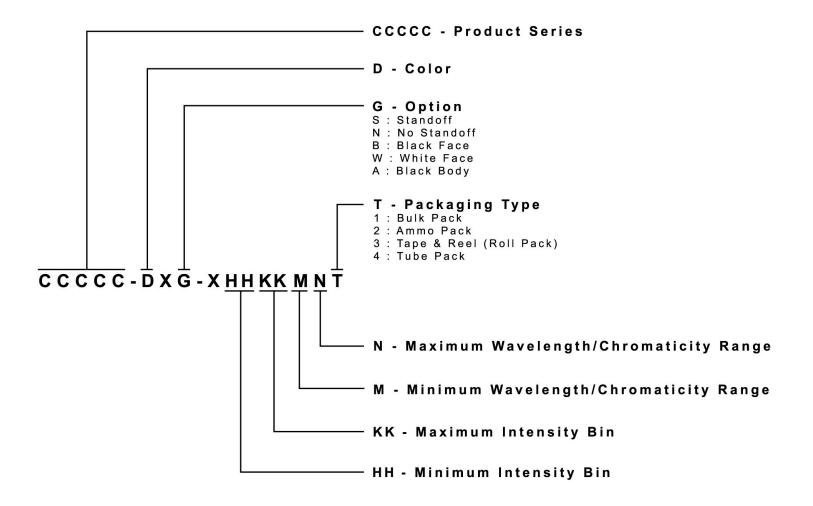
Users should be cautioned not to stare at the light of this LED product. The bright light can damage the eye.



KIT NUMBER SYSTEM

Cree LED lamps are tested and sorted into performance bins. A bin is specified by ranges of color, forward voltage, and brightness. Sorted LEDs are packaged for shipping in various convenient options. Please refer to the "Cree LED Lamp Packaging Standard" document for more information about shipping and packaging options.

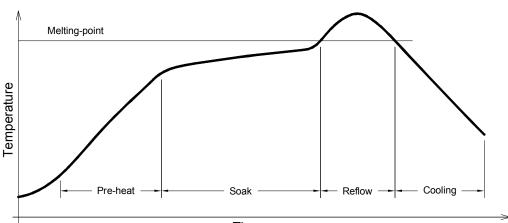
Cree LEDs are sold by order codes in combinations of bins called kits. Order codes are configured in the following manner:





REFLOW SOLDERING

- The CLM2D-RPC/APC is rated as a MSL 5a product.
- The recommended floor life out of bag is 24hrs.
- The temperature profile is as below.





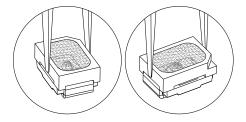
Use only with CLM2D-RPC/APC

Solder
Average ramp-up rate = 4° C/s max
Preheat temperature = 150°C ~200°C
Preheat time = 120s max
Ramp-down rate = 6°C/s max
Peak temperature = 235°C max
Time within 5°C of actual Peak Temperature = 10s max
Duration above 217°C is 45s max

Refer to "http://www.cree.com/led-components/media/documents/sh-HB.pdf" for soldering & handling details.

NOTES

- The packaging sizes of these SMD products are very small and the resin is still soft after solidification. Users are required to handle with care. Never touch the resin surface of SMD products.
- To avoid damaging the product's surface and interior device, it is recommended to choose a special nozzle to pick up the SMD products during the process of SMT production. If handling is necessary, take special care when picking up these products. The following method is necessary:





PACKAGING

- The boxes are not water resistant and they must be kept away from water and moisture.
- The LEDs are packed in cardboard boxes after packaging in normal or anti-electrostatic bags.
- Cardboard boxes will be used to protect the LEDs from mechanical shocks during transportation.
- The reel pack is applied in SMD LED.
- Max 2300 pcs per reel.

