

Cree® PLCC2 1 in 1 SMD LED CLM1C-WKW



PRODUCT DESCRIPTION

SMD LEDs is packaged in the industry standard package. These LEDs have high reliability performance and are designed to work under a wide range of environmental conditions.

This high reliability feature makes them ideally suited to be used under illumination application conditions.

Its wide viewing angle makes these LEDs ideally suited for channel letter, or general backlighting and illumination applications. The flat top emitting surface makes it easy for these LEDs to mate with light pipes.

FEATURES

- Size (mm):3.2 x 2.7
- Color Temperatures(K): Cool White: Min . (4600) / Typical (6800)
- Luminous Intensity (mcd)
 CLM1C-WKW:(1400 2800)
- Moisture Sensitivity Level: 5a
- Lead-Free
- RoHS Compliant

APPLICATIONS

Channel Letter



ABSOLUTE MAXIMUM RATINGS $(T_A = 25^{\circ}C)$

Items	Symbol	Absolute Maximum Rating	Unit
Forward Current	I_{F}	25	mA
Peak Forward Current Note	$I_{_{FP}}$	100	mA
Reverse Voltage	$V_{_{\mathrm{R}}}$	5	V
Power Dissipation	P_{D}	100	mW
Operation Temperature	T_{opr}	-40 ~ +100	°C
Storage Temperature	T_{stg}	-40 ~ +100	°C
Junction Temperature	T ₁	110	°C
Junction/Ambient	R _{THJA}	450	°C/W
Junction/Solder Point	R _{THJS}	300	°C/W

Note: Pulse width ≤ 0.1 msec, duty $\leq 1/10$.

TYPICAL ELECTRICAL & OPTICAL CHARACTERISTICS $(T_A = 25^{\circ}C)$

Characteristics	Symbol	Condition	Unit	Minimum	Typical	Maximum
Forward Voltage	V _F	$I_F = 20 \text{ mA}$	V		3.1	4.0
Reverse Current	I_R	$V_R = 5 V$	μΑ			10
Luminous Intensity	I_{v}	$I_F = 20 \text{ mA}$	mcd	1400	2100	
Chromaticity	X	$I_F = 20 \text{ mA}$			0.3100	
Coordinates	у	$I_F = 20 \text{ mA}$			0.3200	



INTENSITY BIN LIMIT ($I_F = 20 \text{ mA}$)

Cool White

Bin Code	Min.(mcd)	Max.(mcd)
Wb	1400	1800
Xa	1800	2240
Xb	2240	2800

Tolerance of measurement of luminous intensity is $\pm 10\%$.

VF BIN LIMIT ($I_F = 20 \text{ mA}$)

Cool White

Bin Code	Min.(V)	Max.(V)
27	2.8	3.0
28	3.0	3.2
29	3.2	3.4
2a	3.4	3.6
2b	3.6	3.8
2c	3.8	4.0

Tolerance of measurement of VF is ± 0.05 V.



COLOR BIN LIMIT ($I_F = 20 \text{ mA}$)

Cool White

Bin Code	Sub- bin	x	у
		0.2545	0.2480
		0.2633	0.2410
	Wa	0.2545	0.2245
		0.2450	0.2290
		0.2633	0.2410
		0.2720	0.2340
	Wb	0.2640	0.2200
W1		0.2545	0.2245
NA T		0.2545	0.2480
	Wc	0.2640	0.2670
	VVC	0.2720	0.2575
		0.2633	0.2410
		0.2633	0.2410
	Wd	0.2720	0.2575
	vvu	0.2800	0.2480
		0.2720	0.2340
	We	0.2640	0.2670
		0.2735	0.2860
	vve	0.2633 0.2410 0.2720 0.2575 0.2800 0.2480 0.2720 0.2340 0.2640 0.2670 0.2735 0.2860 0.2808 0.2740 0.2720 0.2575 0.2808 0.2740 0.2808 0.2740 0.2800 0.2620 0.2800 0.2480 0.2735 0.2860	0.2740
			0.2575
	Wf	0.2720	0.2575
		0.2808	0.2740
	VVI	0.2880	0.2620
W2		0.2640 0.2670 0.2720 0.2573 0.2633 0.2410 0.2720 0.2573 0.2800 0.2480 0.2720 0.2340 0.2720 0.2340 0.2720 0.2573 0.2808 0.2740 0.2720 0.2573 0.2808 0.2740 0.2808 0.2620 0.2800 0.2480 0.2800 0.2480 0.2800 0.2620 0.2800 0.2480 0.2800 0.2480 0.2800 0.2480 0.2800 0.2620 0.2800 0.2620 0.2800 0.2620 0.2800 0.2620 0.2800 0.2620 0.2800 0.2620 0.2800 0.2620 0.2800 0.2620 0.2800 0.2620 0.2800 0.2620 0.2800 0.2620 0.2800 0.2620 0.2800 0.2620 0.2808 0.2740 0.2808 0.2740 0.2808 0.2740	0.2480
VV Z		0.2735	0.2860
	Wg	0.2830	0.3050
	vvg	0.2895	0.2410 0.2245 0.2290 0.2410 0.2340 0.2200 0.2245 0.2480 0.2670 0.2575 0.2410 0.2575 0.2480 0.2670 0.2575 0.2480 0.2670 0.2860 0.2740 0.2575 0.2740 0.2575 0.2740 0.2575
		0.2808	0.2740
		0.2808	0.2740
	Wh	0.2895	0.2905
	VVII	0.2960	0.2480 0.2340 0.2670 0.2860 0.2740 0.2575 0.2575 0.2740 0.2620 0.2480 0.3050 0.2905 0.2740 0.2740 0.2740 0.2905 0.2760
		0.2880	0.2620

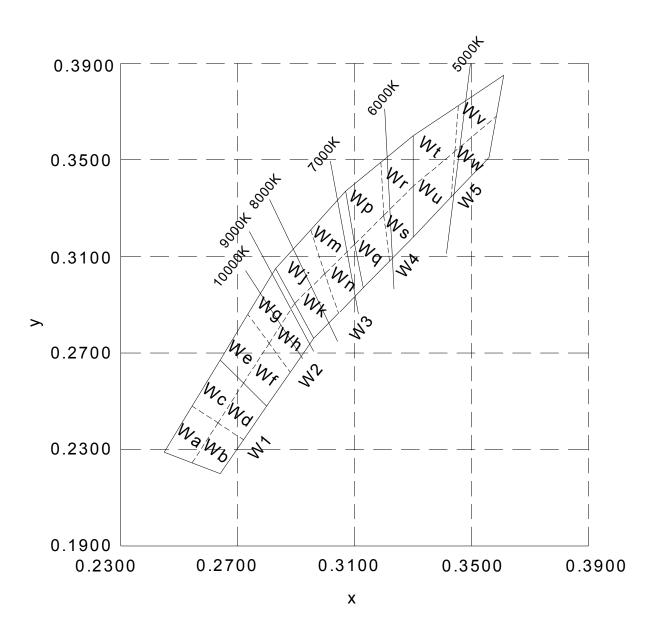
Bin Code	Sub- bin	x	у	
		0.2830	0.3050	
		0.2950	0.3210	
	Wj	0.2998	0.3028	
		0.2895	0.2905	
		0.2895	0.2905	
	34/1	0.2998	0.3028	
	Wk	0.3045	0.2865	
14/2		0.2960	0.2760	
W3		0.2950	0.3210	
	14/100	0.3070	0.3370	
	Wm	0.3100	0.3150	
		0.2998	0.3028	
		0.2998	0.3028	
	Wn	0.3100	0.3150	
	VVII	0.3130	0.2970	
		0.3045	0.2865	
	W.	0.3070	0.3370	
		0.3185	0.3485	
	Wp	0.3200	0.3270	
		0.3100	0.3150	
		0.3100	0.3150	
	Wq	0.3200	0.3270	
	VVY	0.3215	0.3075	
W4		0.3130	0.2970	
VV		0.3185	0.3485	
	Wr	0.3300	0.3600	
	VVI	0.3300	0.3210 0.3370 0.3150 0.3028 0.3028 0.3150 0.2970 0.2865 0.3370 0.3485 0.3270 0.3150 0.3270 0.3075 0.3075 0.2970	
		0.3200	0.3270	
		0.3200	0.3270	
	Ws	0.3300	0.3390	
	***3	0.3300	0.3180	
		0.3215	0.3075	

Bin	Sub-		
Code	bin	x	У
	Wt	0.3300	0.3600
		0.3455	0.3725
	VVC	0.3443	0.3535
		0.3300	0.3390
	Wu	0.3300	0.3390
		0.3443	0.3535
		0.3430	0.3345
W5		0.3300	0.3180
VVJ		0.3455	0.3725
	Wv	0.3610	0.3850
	VVV	0.3585	0.3680
		0.3443	0.3535
		0.3443	0.3535
	Ww	0.3585	0.3300
	V V V	0.3560	0.3510
		0.3430	0.3345

Tolerance of measurement of the color coordinates is ± 0.01 .



CIE CHROMATICITY DIAGRAM





ORDER CODE TABLE*

Color	Kit Number	Luminous Intensity (mcd)		Color Bin Code
Coloi	KIL NUITIDEI	Min.	Max.	color bill code
Cool white	CLM1C-WKW-CWbXb153	1400	2800	W1,W2,W3,W4,W5
Cool white	CLM1C-WKW-CWbXb233	1400	2800	W2,W3
Cool white	CLM1C-WKW-CWbXb453	1400	2800	W4,W5
Cool white	CLM1C-WKW-CXaXb153	1800	2800	W1,W2,W3,W4,W5
Cool white	CLM1C-WKW-CXaXb233	1800	2800	W2,W3
Cool white	CLM1C-WKW-CXaXb453	1800	2800	W4,W5

Notes:

- 1. The above kit numbers represent order codes that include multiple intensity-bin and color-bin codes. Only one intensity-bin code and one color-bin code will be shipped on each bulk. Single intensity-bin code and single color-bin codes will not be orderable.
- 2. Please refer to the "Cree LED Lamp Reliability Test Standards" document for reliability test conditions.
- 3. Please refer to the "Cree LED Lamp Soldering & Handling" document for information about how to use this LED product safely.



GRAPHS

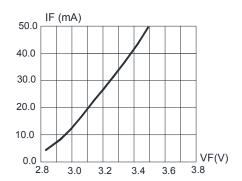


FIG.1 FORWARD CURRENT VS. FORWARD VOLTAGE.

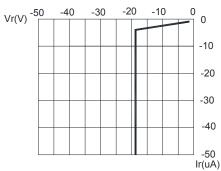


FIG.3 REVERSE CURRENT VS. REVERSE VOLTAGE.

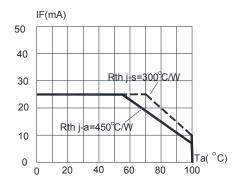


FIG.5 MAXIMUM FORWARD DC CURRENT VS AMBIENT TEMPERATURE (Tjmax=110°C)

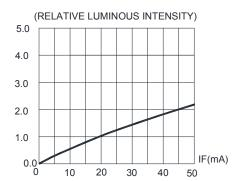


FIG.2 RELATIVE LUMINOUS INTENSITY VS. FORWARD CURRENT

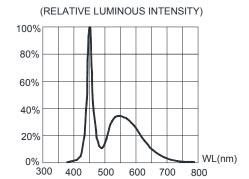


FIG.4 RELATIVE LUMINOUS INTENSITY VS. WAVELENGTH.

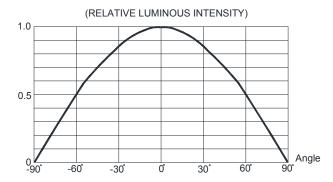


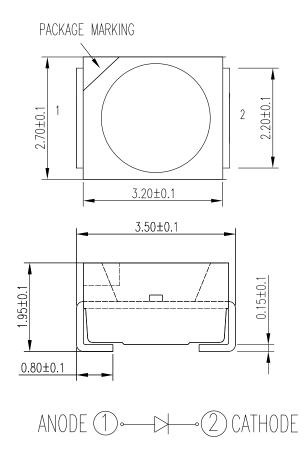
FIG.6 FAR FIELD PATTERN

The above data are collected from statistical figures that do not necessarily correspond to the actual parameters of each single LED. Hence, these data will be changed without further notice.



MECHANICAL DIMENSIONS

All dimensions are in mm.



NOTES

RoHS Compliance

The levels of environmentally sensitive, persistent biologically toxic (PBT), persistent organic pollutants (POP), or otherwise restricted materials in this product are below the maximum concentration values (also referred to as the threshold limits) permitted for such substances, or are used in an exempted application, in accordance with EU Directive 2002/95/EC on the restriction of the use of certain hazardous substances in electrical and electronic equipment (RoHS), as amended through April 21, 2006.

Vision Advisory Claim

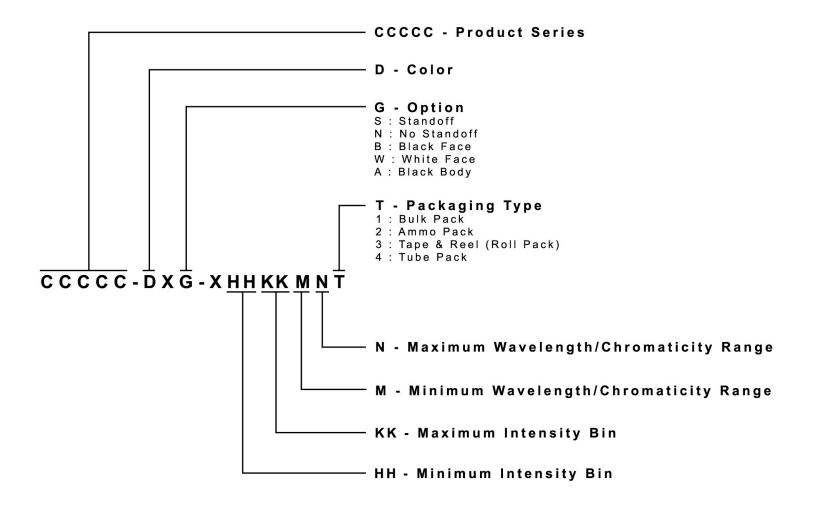
Users should be cautioned not to stare at the light of this LED product. The bright light can damage the eye.



KIT NUMBER SYSTEM

Cree LED lamps are tested and sorted into performance bins. A bin is specified by ranges of color, forward voltage, and brightness. Sorted LEDs are packaged for shipping in various convenient options. Please refer to the "Cree LED Lamp Packaging Standard" document for more information about shipping and packaging options.

Cree LEDs are sold by order codes in combinations of bins called kits. Order codes are configured in the following manner:





PACKAGING

- The boxes are not water resistant and they must be kept away from water and moisture.
- The LEDs are packed in cardboard boxes after packaging in normal or anti-electrostatic bags.
- Cardboard boxes will be used to protect the LEDs from mechanical shocks during transportation.
- The reel pack is applied in SMD LED.
- Max 2000 pcs per reel.

