Cree® PLCC4 1 in 1 SMD LED CLA1A-WKB



PRODUCT DESCRIPTION

CREE 🔶

SMD LEDs is packaged in the industry standard package. These LEDs have high reliability performance and are designed to work under a wide range of environmental conditions. This high reliability feature makes them ideally suited to be used under illumination application conditions.

Its wide viewing angle makes these LEDs ideally suited for channel letter, or general backlighting and illumination applications. The flat top emitting surface makes it easy for these LEDs to mate with light pipes.

FEATURES

- Size (mm):3.2 x 2.8
- Color Temperatures(K): Cool White : Min . (4600) / Typical (5500)
- Luminous Intensity (mcd) CLA1A-WKB:(1400 - 3550)
- CRI Typical CRI for Cool White is 72
- Lead-Free
- RoHS Compliant

APPLICATIONS

• Channel Letter

ABSOLUTE MAXIMUM RATINGS ($T_A = 25^{\circ}C$)

Items	Symbol	Absolute Maximum Rating	Unit
Forward Current	I _F	35	mA
Peak Forward Current Note	I _{FP}	100	mA
Reverse Voltage	V _R	5	V
Power Dissipation	P _D	147	mW
Operation Temperature	T _{opr}	-40 ~ +100	°C
Storage Temperature	T _{stg}	-40 ~ +100	°C
Junction Temperature	T,	110	°C
Junction/Ambient	R _{THJA}	350	°C/W
Junction/Solder Point	R _{THJS}	200	°C/W

Note: Pulse width ≤ 0.1 msec, duty $\leq 1/10$.

TYPICAL ELECTRICAL & OPTICAL CHARACTERISTICS (T_A = 25^{\circ}C)

Characteristics	Symbol	Condition	Unit	Minimum	Typical	Maximum
Forward Voltage	V _F	$I_{F} = 30 \text{ mA}$	V		3.6	4.2
Reverse Current	I _R	$V_{R} = 5 V$	μA			10
Luminous Flux	Φ _v	$I_{F} = 30 \text{ mA}$	mlm		7000	
Luminous Intensity	I_v	$I_F = 30 \text{ mA}$	mcd	1400	2600	
Chromaticity	х	$I_F = 30 \text{ mA}$			0.3325	
Coordinates	У	$I_{F} = 30 \text{ mA}$			0.3411	

INTENSITY BIN LIMIT (I_F = 30 mA)

Cool White

Bin Code	Min.(mcd)	Max.(mcd)
Wb	1400	1800
Xa	1800	2240
Xb	2240	2800
Ya	2800	3550

Tolerance of measurement of luminous intensity is $\pm 10\%$.

VF BIN LIMIT ($I_F = 30 \text{ mA}$)

Cool White					
Bin Code	Min.(V)	Max.(V)			
27	2.8	3.0			
28	3.0	3.2			
29	3.2	3.4			
2a	3.4	3.6			
2b	3.6	3.8			
2c	3.8	4.0			
2d	4.0	4.2			

Tolerance of measurement of VF is ± 0.05 V.

CREE 🚖

COLOR BIN LIMIT ($I_F = 30 \text{ mA}$)

Cool White

Bin Code	Sub- bin	x	У
	NA (-	0.2545	0.2480
		0.2633	0.2410
	Wa	0.2545	0.2245
		0.2450	0.2290
		0.2633	0.2410
	Wb	0.2720	0.2340
	VVD	0.2640	0.2200
W1		0.2545	0.2245
VVI	Wc	0.2545	0.2480
		0.2640	0.2670
	VVC	0.2720	0.2575
		0.2633	0.2410
	Wd	0.2633	0.2410
		0.2720	0.2575
	wu	0.2800	0.2480
		0.2720	0.2340
		0.2640	0.2670
		0.2735	0.2860
	We	0.2808	0.2740
		0.2720	0.2410 0.2245 0.2290 0.2410 0.2340 0.2200 0.2245 0.2480 0.2670 0.2575 0.2410 0.2575 0.2410 0.2575 0.2480 0.2340 0.2340 0.23670 0.2860
		0.2720	0.2575
	Wf	0.2808	0.2740
	VVI	0.2880	0.2620
W2		0.2800	0.2480
VVZ		0.2735	0.2860
		0.2830	0.3050
	Wg	0.2633 0.2410 0.2633 0.2410 0.2720 0.2575 0.2800 0.2480 0.2720 0.2575 0.2800 0.2480 0.2720 0.2340 0.2640 0.2670 0.2735 0.2808 0.2700 0.2575 0.2808 0.2740 0.2720 0.2575 0.2808 0.2740 0.2808 0.2740 0.2808 0.2740 0.2808 0.2620 0.2808 0.2600 0.2808 0.2600 0.2808 0.2740 0.2830 0.3050 0.2895 0.2905 0.2808 0.2740 0.2808 0.2740	0.2905
		0.2808	0.2740
		0.2808	0.2740
	\A/b	0.2895	0.2905
	Wh	0.2960	0.2760
		0.2880	0.2620

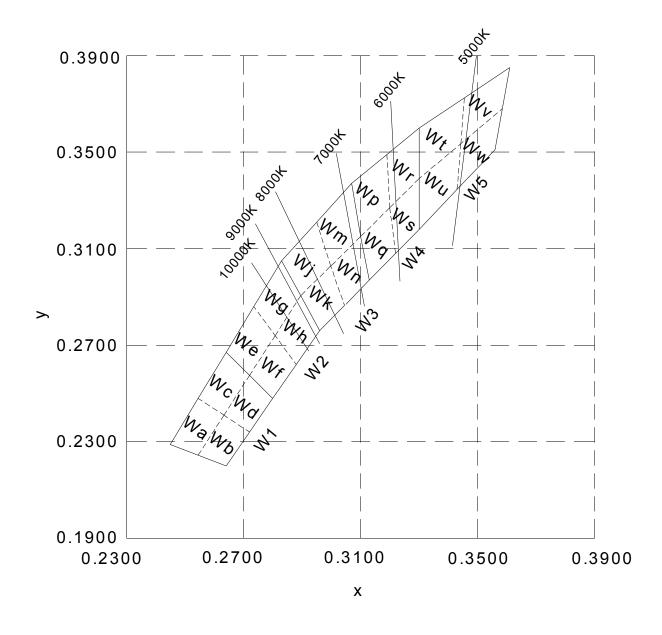
Bin Code	Sub- bin	x	У	
		0.2830	0.3050	
	14/5	0.2950	0.3210 0.3028 0.2905 0.2905 0.3028 0.2865 0.2760 0.3210	
	Wj	0.2998	0.3028	
		0.2895	0.2905	
		0.2895	0.2905	
	Wk	0.2998	0.3028	
	VVK	0.3045	0.2865	
W3		0.2960	0.2760	
VV 5		0.2950	0.3210	
	Wm	0.3070	0.3370	
	VVIII	0.3100	0.3150	
		0.2998	0.3028	
		0.2998	0.3028	
	Wn	0.3100	0.3150	
	VVII	0.3130	0.2905 0.3028 0.2760 0.3210 0.3370 0.3150 0.3028 0.3028 0.3028 0.3028 0.3028 0.3270 0.3485 0.3270 0.3150 0.3150 0.3150 0.3270 0.3150 0.3270 0.3270 0.3270 0.3270 0.3270 0.3270 0.3270 0.3270 0.3270 0.3270 0.3270 0.3270 0.3270 0.3270 0.3270 0.3270 0.3270 0.3270 0.3270 0.3270 0.3270 0.3270 0.3270 0.3270 0.3270 0.3270 0.3270 0.3270 0.3270 0.3270 0.3270 0.3270 0.3270 0.3270 0.3270 0.3270 0.3270 0.3270 0.3270 0.3270 0.3270 0.3270 0.3270 0.3270 0.3270 0.3270 0.3270 0.3270 0.3270 0.3270 0.3270 0.3270 0.3270 0.3270 0.3270 0.3270 0.3270 0.3270 0.3270 0.3270 0.3270 0.3270 0.3270 0.3270 0.3270 0.3270 0.3270 0.3270 0.3270 0.3270 0.3270 0.3270 0.3270 0.3270 0.3270 0.3270 0.3270 0.3270 0.3270 0.3270 0.3270 0.3270 0.3270 0.3270 0.3270 0.3270 0.3270 0.3270 0.3270 0.3270 0.3270 0.3270 0.3270 0.3270 0.3270 0.3270 0.3270 0.3270 0.3270 0.3270 0.3270 0.3270 0.3270 0.3270 0.3270 0.3270 0.3270 0.3270 0.3270 0.3270 0.3270 0.3270 0.3270 0.3270 0.3270 0.3270 0.3270 0.3270 0.3270 0.3270 0.3270 0.3270 0.3270 0.3270 0.3270 0.3270 0.3270 0.3270 0.3270 0.3270 0.3270 0.3270 0.3270 0.3270 0.3270 0.3270 0.3270 0.3270 0.3270 0.3270 0.3270 0.3270 0.3270 0.3270 0.3270 0.3270 0.3270 0.3270 0.3270 0.3270 0.3270 0.3270 0.3270 0.3270 0.3270 0.3270 0.3270 0.3270 0.3200 0.3200 0.3200 0.3200 0.3200 0.3200 0.3200 0.3200 0.3200 0.3200 0.3200 0.3200 0.3200 0.3200 0.320 0.3200 0.3200 0.3200 0.3200 0.3200 0.3200 0.3200 0.3200 0.3200 0.3200 0.3200 0.3200 0.3200 0.3200 0.3200 0.3200 0.3200 0.3200 0.3200 0.3200 0.3200 0.3200 0.3200 0.3200 0.3200 0.3200 0.3200 0.3200 0.3200 0.3200 0.3200 0.3200 0.3200 0.3200 0.3200 0.3200 0.3200 0.3200 0.3200 0.3200 0.3200 0.3200 0.3200 0.3200 0.3200 0.3200 0.3200 0.3200 0.3200 0.3200 0.3200 0.3200 0.3200 0.3200 0.3200 0.3200 0.3200 0.3200 0.3200 0.3200 0.3200 0.3200 0.3200 0.3200	
		0.3045	0.2865	
		0.3070	0.3370	
	Wp	0.3185	0.3485	
	۷۷Þ	0.3200	0.3270	
		0.3100	0.3150	
	Wq	0.3100	0.3150	
		0.3200	0.3270	
	۳۹	0.3215	0.3075	
W4		0.3130	0.2970	
VV-+		0.3185	0.3485	
	Wr	0.3300	 0.2905 0.3028 0.2760 0.3210 0.3370 0.3150 0.3028 0.3028 0.3028 0.3028 0.3150 0.2970 0.3485 0.3270 0.3150 0.3270 0.3485 0.3075 0.2970 0.3485 0.3600 	
	VVF	0.3300	0.3390	
		0.3200	0.3270	
		0.3200	0.3270	
	Ws	0.3300	0.3390	
	vv5	0.3300	0.3180	
		0.3215	0.3075	

Bin Code	Sub- bin	x	У
		0.3300	0.3600
	Wt	0.3455	0.3725
	VVL	0.3443	0.3535
		0.3300	0.3390
		0.3300	0.3390
	Wu	0.3443	0.3535
	vvu	0.3430	0.3345
W5		0.3300	0.3180
VV J		0.3455	0.3725
	Wv	0.3455 0.3725 0.3610 0.3850	0.3850
	***	0.3585	0.3680
		0.3443	0.3535
		0.3443	0.3535
	Ww	0.3300 0.3180 0.3455 0.3725 0.3610 0.3850 0.3585 0.3680 0.3443 0.3535	0.3680
	** **	0.3560	0.3510
		0.3430	0.3345

Tolerance of measurement of the color coordinates is ± 0.01 .



CIE CHROMATICITY DIAGRAM



ORDER CODE TABLE*

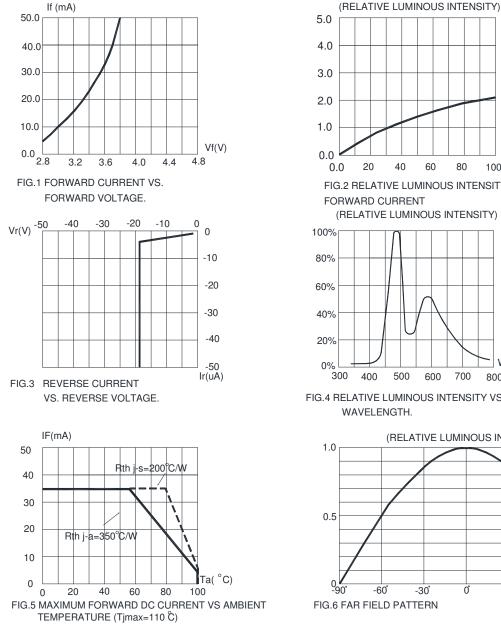
Color	Kit Number	Luminous Intensity (mcd)		Color Bin Code
		Min.	Max.	
Cool White	CLA1A-WKB-CWbYa153	1400	3550	W1,W2,W3,W4,W5
Cool White	CLA1A-WKB-CWbYa343	1400	3550	W3,W4
Cool White	CLA1A-WKB-CXaYa153	1800	3550	W1,W2,W3,W4,W5
Cool White	CLA1A-WKB-CXaYa453	1800	3550	W4,W5

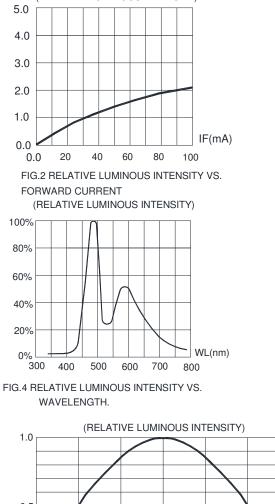
Notes:

- 1. The above kit numbers represent order codes that include multiple intensity-bin and color-bin codes. Only one intensity-bin code and one color-bin code will be shipped on each bulk. Single intensity-bin code and single color-bin codes will not be orderable.
- 2. Please refer to the "Cree LED Lamp Reliability Test Standards" document for reliability test conditions.
- 3. Please refer to the "Cree LED Lamp Soldering & Handling" document for information about how to use this LED product safely.



GRAPHS





Angle -30° 0° 30 60° 90

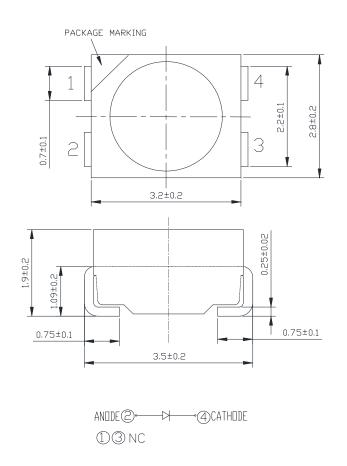


The above data are collected from statistical figures that do not necessarily correspond to the actual parameters of each single LED. Hence, these data will be changed without further notice.



MECHANICAL DIMENSIONS

All dimensions are in mm.



NOTES

RoHS Compliance

The levels of environmentally sensitive, persistent biologically toxic (PBT), persistent organic pollutants (POP), or otherwise restricted materials in this product are below the maximum concentration values (also referred to as the threshold limits) permitted for such substances, or are used in an exempted application, in accordance with EU Directive 2002/95/ EC on the restriction of the use of certain hazardous substances in electrical and electronic equipment (RoHS), as amended through April 21, 2006.

Vision Advisory Claim

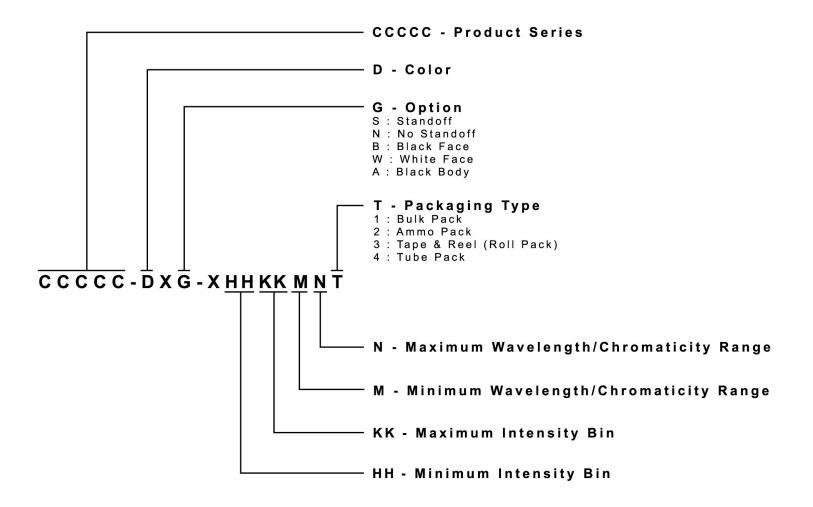
Users should be cautioned not to stare at the light of this LED product. The bright light can damage the eye.



KIT NUMBER SYSTEM

Cree LED lamps are tested and sorted into performance bins. A bin is specified by ranges of color, forward voltage, and brightness. Sorted LEDs are packaged for shipping in various convenient options. Please refer to the "Cree LED Lamp Packaging Standard" document for more information about shipping and packaging options.

Cree LEDs are sold by order codes in combinations of bins called kits. Order codes are configured in the following manner:





PACKAGING

- The boxes are not water resistant and they must be kept away from water and moisture.
- The LEDs are packed in cardboard boxes after packaging in normal or anti-electrostatic bags.
- Cardboard boxes will be used to protect the LEDs from mechanical shocks during transportation.
- The reel pack is applied in SMD LED.
- Max 2000 pcs per reel.

